

### Agile Market Insight

# Agile

# ESSA Data Trends to Inform Your Sales Strategy

#### **ESSA OVERVIEW**

Federal education law, <u>Every Student Succeeds Act (ESSA)</u>, is an accountability and support mechanism for K12 schools in the US. With the goal of ensuring quality public education to all students, ESSA utilizes a set of specific indicators to evaluate school performance in meeting this objective.



The collection and evaluation of standard indicator data from each state facilitates effective system-wide assessment and funding allocation for support resourcing to ensure equitable access to quality public education.

#### **PROFICIENT STUDENTS**

Agile compiles, normalizes, and analyzes all reported ESSA data to identify significant trends in the learning recovery process.

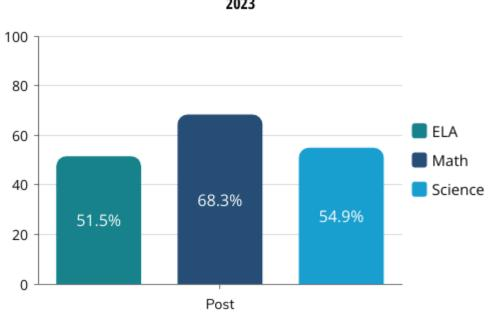
- Student proficiency % (cumulative + grade level at district/schools)
  - English Language Arts (ELA)
  - Math
  - Science
- → High school graduation rates
- Subject trending data (Learning Gain, Learning Loss, Neutral)
- → Support + improvement designation
  - CSI, TSI + ATSI



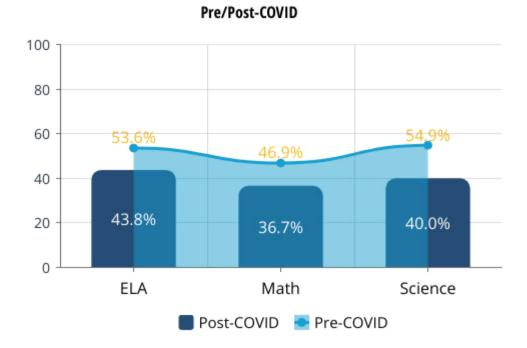
#### **SIGNIFICANT TRENDS**

Based on reported ESSA data for over 34 million students, post-COVID proficiency trends reveal that **Learning Loss** has increased significantly.

## % Districts Reporting Learning Loss



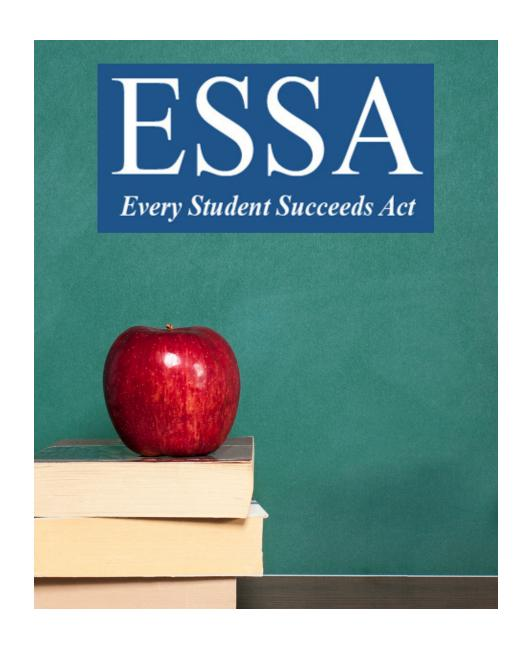
#### % Proficient Students



#### **2023 ESSA FUNDING**

Funds allocated to schools for learning recovery have also increased.

- Under Title 1, ESSA is funded at \$18.39 billion for FY2023, an increase of \$1 billion above FY2022.
- Under Title 2, ESSA is funded at \$2.19 billion for FY2023, an increase of \$20 million above FY2022.



#### **DATA INFORMED STRATEGY**



Demonstrate domain expertise and relevance of products + services you offer.



Increase engagement with selective targeting and data-informed messaging aligned to specific needs.



Target most likely customers to drive sales + grow revenue

